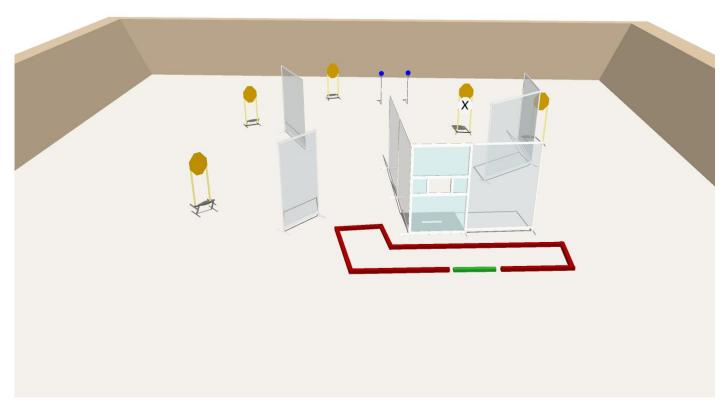
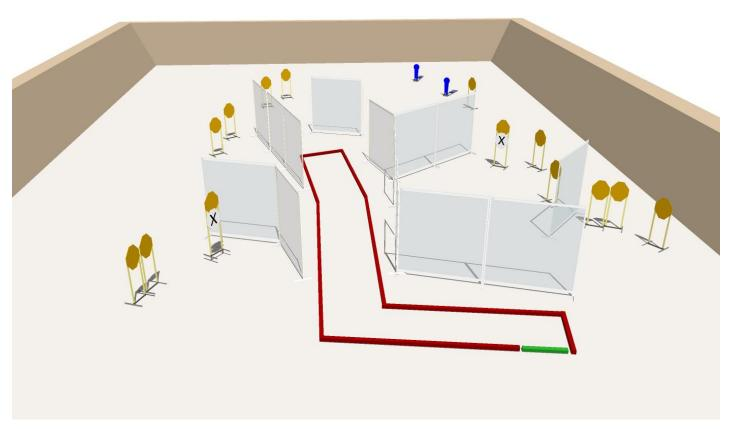
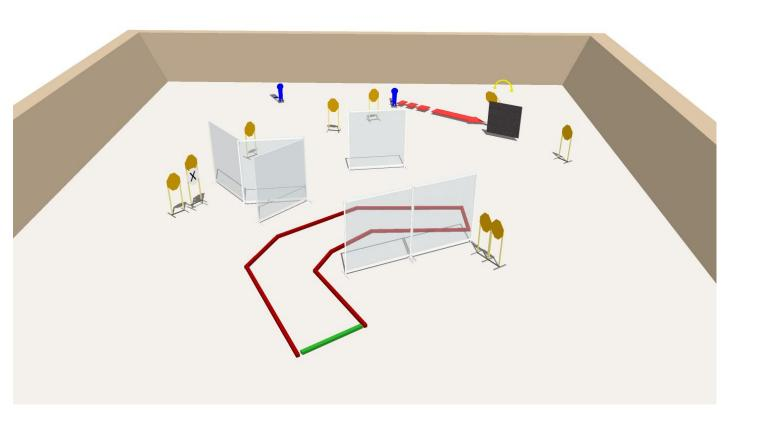
stage 1					
	12	5		2	
Number of rounds to be scored:	12				
Targets:	5 IPSC Targets, 2 IPSC Metal plates				
Start position:	Standing on mark				
Handgun Ready Condition	<u> </u>				
Time Start:	Audible signal				
Procedure:	After start signal engage all the targets from designated area				
Safety angles:	90 degrees left/right, H	ligh of top of the backt	ор		



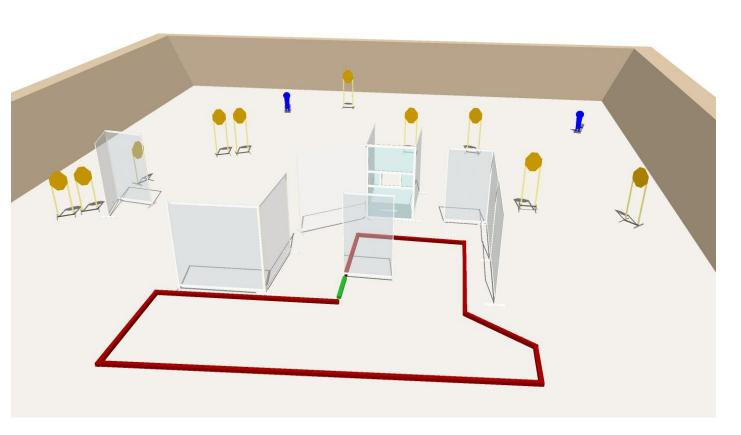
stage 2					
	30	14	2		
Number of rounds to be scored:	30				
Targets:	14 IPSC Targets, 2 IPSC Poppers				
Start position:	Standing on mark				
Handgun Ready Condition	Handgun Ready Condition				
Time Start:	Audible signal				
Procedure:	After start signal engage all the targets from designated area				
Safety angles:	90 degrees left/right, F	ligh of top of the back	top		



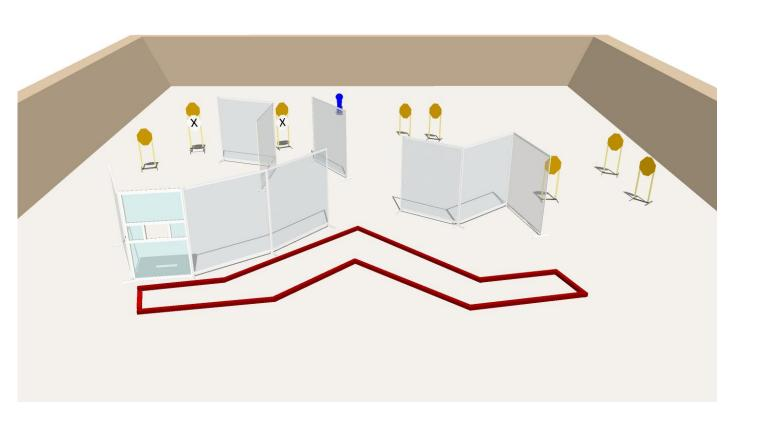
stage 3				
	20	9	2	
Number of rounds to be scored:	20			
Targets:	9 IPSC Targets, 2 IPSC Poppers			
Start position:	Standing on mark			
Handgun Ready Condition				
Time Start:	Audible signal			
Procedure:	After start signal engage all the targets from designated area Popper P1 activates moving target. All moving targets remains visible at the end of the movement.			
Safety angles:	90 degrees left/right, F			



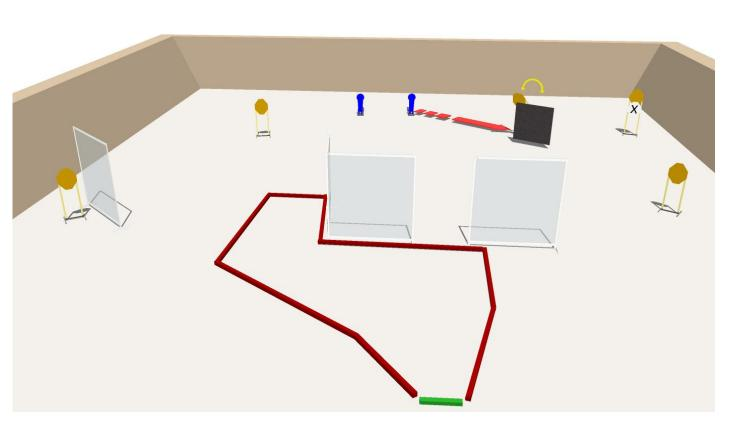
stage 4				
	22	10	2	
Number of rounds to be scored:	22			
Targets:	10 IPSC Targets, 2 IPSC Poppers			
Start position:	Standing on mark			
Handgun Ready Condition				
Time Start:	Audible signal			
Procedure:	After start signal engage all the targets from designated area			
Safety angles:	90 degrees left/right, F	ligh of top of the back	top	



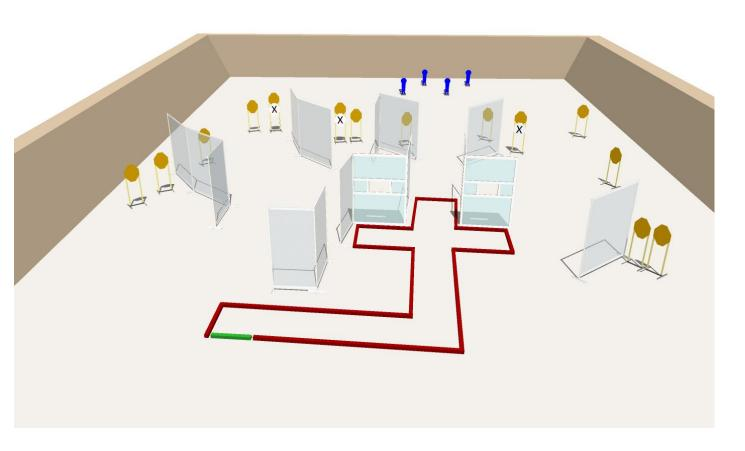
stage 5				
	17	8	1	
Number of rounds to be scored:	17			
Targets:	8 IPSC Targets, 1 IPSC Popper			
Start position:	Standing anywhere			
Handgun Ready Condition				
Time Start:	Audible signal			
Procedure:	After start signal engage all the targets from designated area			
Safety angles:	90 degrees left/right, H	ligh of top of the back	top	



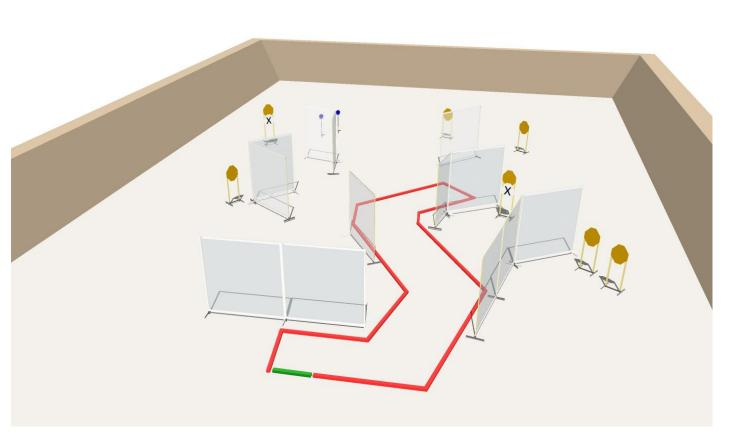
stage 6					
	12	5	2		
Number of rounds to be scored:	12				
Targets:	5 IPSC Targets, 2 IPSC Poppers				
Start position:	Standing on mark				
Handgun Ready Condition					
Time Start:	Audible signal				
Procedure:	After start signal engage all the targets from designated area Popper P1 activates moving target. All moving targets remains visible at the end of the movement.				
Safety angles:	90 degrees left/right, F				



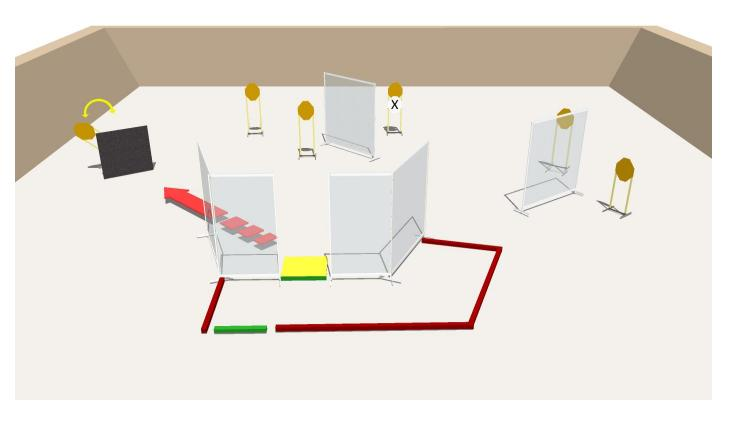
stage 7					
	32	14	4		
Number of rounds to be scored:	32				
Targets:	14 IPSC Targets, 4 IPSC Poppers				
Start position:	Standing on the mark				
Handgun Ready Condition					
Time Start:	Audible signal				
Procedure:	After start signal engage all the targets from designated area				
Safety angles:	90 degrees left/right, H	ligh of top of the back	stop		



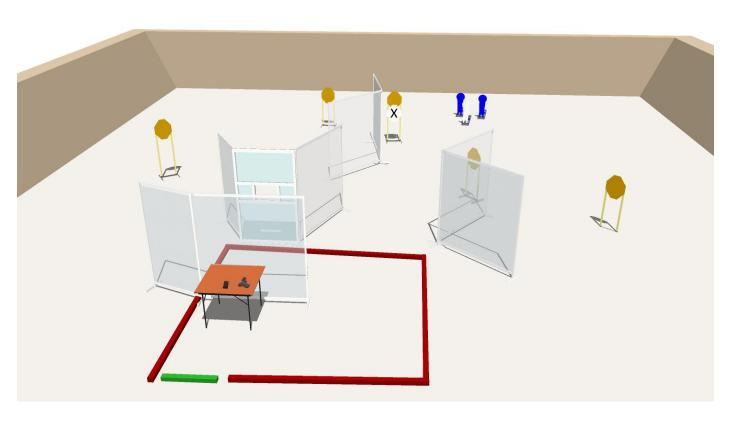
stage 8					
	16	7		2	
Number of rounds to be scored:	16				
Targets:	7 IPSC Targets, 2 IPSC metal plates				
Start position:	Standing on mark				
Handgun Ready Condition	<u> </u>				
Time Start:	Audible signal				
Procedure:	After start signal engage all the targets from designated area				
Safety angles:	90 degrees left/right, F	ligh of top of the backs	top		



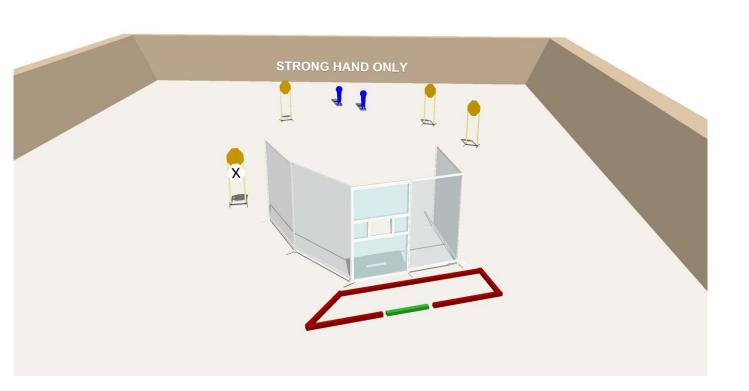
stage 9				
	12	6		
Number of rounds to be scored:	12			
Targets:	6 IPSC Targets			
Start position:	Standing on mark			
Handgun Ready Condition				
Time Start:	Audible signal			
Procedure:	After start signal engage all the targets from designated area Platforme activates moving targets. All moving targets remains visible at the end of the movement.			
Safety angles:	90 degrees left/right, F			



stage 10					
	12	5	2		
Number of rounds to be scored:	12				
Targets:	5 IPSC Targets, 2 IPSC P	5 IPSC Targets, 2 IPSC Poppers			
Start position:	Standing on mark				
Handgun Ready Condition	Gun unloaded on the table, chamber and magwell empty, all magazines on the table				
Time Start:	Audible signal				
Procedure:	After start signal engag	ge all the targets from	n designated area		
Safety angles:	90 degrees left/right, H	ligh of top of the bacl	kstop		



stage 11				
	10	4	2	
Number of rounds to be scored:	10			
Targets:	4 IPSC Targets, 2 IPSC Poppers			
Start position:	Standing on mark			
Handgun Ready Condition				
Time Start:	Audible signal			
Procedure:	After start signal engage all the targets from designated area Shooting strong hand only			
Safety angles:	90 degrees left/right, F	ligh of top of the back	ctop	



stage 12					
	7	2	3		
Number of rounds to be scored:	7				
Targets:	2 IPSC Targets, 3 IPSC Poppers				
Start position:	Standing anywhere				
Handgun Ready Condition	<u> </u>				
Time Start:	Audible signal				
Procedure:	After start signal engage all the targets from designated area Popper P1 activates moving target T1, P2 activates T2 All moving targets remains visible at the end of the movement.				
Safety angles:	90 degrees left/right, F	ligh of top of the back	rtop		

